ART LEAGUE OF LONG ISLAND

Summer Schedule 2022

WWW.ARTLEAGUELI.ORG - info@artleagueli.org
107 East Deer Park Road, Dix Hills, NY 11746

Become an Art League Member Today!

Get Class Discounts and More.

To Join Visit <u>WWW.ARTLEAGUELI.ORG/MEMBERSHIP</u>



HEALING POWER OF THE BRUSH SUMI-E SOCIETY OF LI & HOYEON KOREAN ART GROUP IN THE JEANIE TENGELSEN GALLERY JUNE 17 - JULY 8 RECEPTION: SATURDAY, JUNE 18 | 1PM - 3PM

Art League of Long Island - 107 East Deer Park Road, Dix Hills, NY 11746 - www.artleagueli.org

More than 65 works of art will be on display by members of the LI Sumi-e Society members and their guests, the Hoyeon Korean Art Group of NY.

The ten exhibiting members of the Sumi-e Society's Long Island Chapter are: Laurie Samara-Schlageter, Joann Trimarco Ursula Thomas, Caryn Coville, Talat Jaleel, Judith Sutton-Fagan, Joyce Thompson, Blanche Glyberg, Sungsook Setton, and Phyllis Bocchicchio.

• The thirteen exhibiting members of the Hoyeon Korean Art Group are: Tae In Kim, Jung Ja Cha, Jennifer Park, Yu sun Kim, Shin Ja Chun, Ok Hee Kim, Joung Ja Choe, Jung Sook Oh, Hee Sook Moon, Ree Me Park, Mi Yang Yun, Ye Sook Lee, and Hyunsook Bhak.










AUGUST 9 - AUGUST 13 |CLOSING RECEPTION AUGUST 13

SUMMER PRE-COLLEGE PORTFOLIO EXHIBIT ARTLEAGUELI.ORG | 107 E. DEER PARK RD, DIX HILLS

High School students participating in the Art League of Long Island's 26th Annual Summer Pre-College Portfolio Program exhibit works created during their time in the summer program. A comprehensive, high quality art portfolio is a requirement for entry into the top art colleges in the U.S. The high school students participating in the Art League's summer portfolio prep program work hard to build on their portfolios, creating artwork that meets the requirements which include drawing from the model and a well-rounded representation of the various visual arts mediums encompassing drawing, painting, printmaking, and sculpture.



ART LEAGUE OF LONG ISLAND INSTRUCTOR'S EXHIBITION

Instructor's Exhibition: August 20 – September 22

Open House & Artist's Reception: Saturday August 20, I Iam - 2pm

The Art League of Long Island boasts an impressive roster of art instructors who not only teach but also "do". Many of the Art League's instructors are award-winning artists themselves whether on the local, national, or international stage.



YOUNG ARTISTS CERAMIC HAND BUILDING AGES 6-10 WITH RACHEL WOELFEL



Thursdays, 9:30am - 11:00am

Session A: June 4 – June 25 | 4 Sessions | \$144 NM/\$124 M

Session B: July 9 - July 30 | 3 Sessions | \$113 NM/\$93 M

Session C: Aug 6 - Aug 27 | 4 Sessions | \$144 NM/\$124 M

Enjoy all the fun sculpting has to offer! This course teaches children ages 6-10 the foundations of ceramic hand-building techniques through project-based learning. Projects will cover essential skills such as coil, pinch, and slab techniques of building. Students will complete multiple projects over several weeks. Throughout these projects, students will also learn about glazing and painting techniques to make their projects truly unique.

All materials will be provided for this course.

CREATIVE CARTOONING FOR YOUNG ARTISTS AGES 8-12 WITH LORI HOCHBERG



Summer Session : Tuesdays, 7:00pm — 8:30pm | July 5 — July 26 | 4 Sessions | \$168 NM/\$148 M

Welcome to the world of Cartooning! Students will have fun while learning the basics of cartoon drawing. They will learn how to do individual character drawings, as well as characters with scenic backgrounds. Students will have the opportunity to explore a variety of themes in their cartoons (outer space, animals, etc.). They will learn how to do cartoon drawings in different ways. The students will use their own ideas and style, as well as inspiration from many cartoons / cartoonists. The history of cartoons will be explored showing genres, such as animation, comic strips, greeting cards, book illustrations, etc. Through demonstrations and examples, they will learn how to fine tune their drawing skills. They will practice gesture drawings, shape building techniques, expression/attitude poses, movement and more. Students will be using pencil, ink pens, colored pencils and watercolor to bring their cartoons to life.

Required Supplies

- #2 or HB pencils
- eraser
- approximately 9 x 12 drawing pad or white copy papers
- black Micron ink pen
- watercolor colored pencils and/or watercolor paint pan set
- watercolor paper
- · paint brush

REALISTIC DRAWING FOR YOUNG ARTISTS AGES 8-12 WITH LORI HOCHBERG



Tuesdays, 7:00pm - 8:30pm

<u>Session A: June 7 – June 28 | 4 Sessions | \$168 NM/\$148 M</u>

<u>Session B: August 2 – August 23 | 4 Sessions | \$168 NM/\$148 M</u>

Learn the fundamentals of drawing and become a better artist in this fun class! Students will study composition, value, contour line, texture and proportions. They will sharpen their drawing skills through direct observation drawings and cast drawings. Students will draw a variety of subjects including people, animals, objects, etc. Pencil, charcoal and ink are the mediums covered in this course.

Special Notes

There will be no class Tuesday, 4/19.

Required Supplies

II x 14 or larger sketchpad (preferably spiral bound)
I large sheet Mi teintes charcoal/ pastel paper (medium grey color)
Soft vine charcoal and soft charcoal pencil
Drawing pencils HB, 2b, 6b
Kneaded eraser
White 2b conte
black ink pen (microns or thin sharpies are good)

SUMMER ART ADVENTURE 2022 FOR YOUNG ARTISTS AND TEENS AGES 6-16





SUMMER ART ADVENTURE 2022

ARTIST OF THE WEEK

EXCITING THEMES

VIRTUAL ART SHOW

WEEKLY ITALIAN ICE PARTY

MATURE & MONTAGE ARTIST FIELD TRIP

NEW

MONTAGE ARTISTS . 15-16 YRS

MATURE ARTISTS . 11-14 YRS YOUNG ARTISTS . 6-10 YRS



BE AN ARTIST . MAKE FRIENDS . DO WHAT YOU LOVE

CONTACT US AT: INFO (WARTLEAGUELI, ORG

SUMMER ART ADVENTURE 2022 FOR YOUNG ARTISTS AND TEENS AGES 6-16

THEMES

CONVENIENT HALF HOLLOW HILLS LOCATION: DIX HILLS, NY

CREATE MULTIMEDIA PROJECTS, PAINT, ILLUSTRATE, DRAW, AND SCULPT WEEKLY

Session 1: "Radical Retro" - July 11-15

Explore the mountains and stylize graphic work that has a colorful vintage look. Study New Hampshire's digital artist Hannah Lucy and Nebraska-based artist Matt Carlson.

Session 2: "Mystical Creatures" - Animal Week - July 18-22

Create a magical world of mystical creatures. Bring your best ideas for dragons, fairies and gnomes, as you explore the forest with Edward Robert Hughes, Midsummer Eve and Tithi Luadthon's Lost Dog in the Forest.

Live animal experience this week.

Session 3: "Poetic Fantasy" - July 25-29

Spin a tale of images based on the New York Times best published illustrators. Learn to tell a story with anthropomorphic art and character exploration. What's your visual story?

Session 4: "Rainbow Pop" - Aug 1-5

Pop through the rainbow and imagine the world beyond. Design your art with a veil of rainbow colors. Study the Smithsonians' vibrant rainbow installation made with 60 miles of thread, as well as the rainbow collection by English artist, Ann Marie Bone





REGISTER ONLINE at https://artleaguell.org/art-classes/summer-art-adventure/

SUMMER ART ADVENTURE 2022 FOR YOUNG ARTISTS AND TEENS AGES 6-16

Young Artists/Ages 6-10

Price per session: M: \$455 / NM: \$505 9AM-2PM

Young artists will engage in a variety of creative experiences, which include developing artistic skills in drawing, painting, sculpture, printmaking and more. All young artists will develop the confidence they need to practice and create art. We will study an artist of the week, as well as find inspiration through the weekly theme. Young Artists will enjoy an air conditioned classroom and outdoor recess. Bring a bag lunch and dress for an artful summer experience. Students will be grouped age appropriatley.

Mature Artists/Ages 11-14

Price per session: M: \$910 / NM: \$960 9AM-2PM

MATURE ARTISTS WILL CONTINUE TO DEVELOP AND ADVANCE THEIR SKILLS IN OUR 2-WEEK PROGRAM, OFFERING OPPORTUNITY TO BLOSSOM INTO CREATIVE AND THOUGHT PROVOKING ARTISTS. TEACHERS WILL HELP GUIDE MATURE ARTISTS TOWARD EXPRESSING THEIR INNATE CREATIVITY, WHILE DEVELOPING DRAWING AND PAINTING SKILLS, AS WELL AS SCULPTURE, PRINTMAKING, MIXED MEDIA, AND MORE. THEY WILL STUDY AN ARTIST OF THE WEEK AND FIND INSPIRATION THROUGH OUR WEEKLY THEME. MATURE ARTISTS WILL ENJOY AN AIR CONDITIONED CLASSROOM AND AN OUTDOOR PAINTING OPPORTUNITY. BRING A BAG LUNCH. STUDENTS WILL BE GROUPED AGE APPROPRIATELY.

(PLEIN AIR PAINTING FIELD TRIP-PARENTS PROVIDE TRANSPORTATION)

Montage Artists/Ages 15-16

Price per session: M: \$920 / NM: \$970 9AM-2PM

Montage artists will explore concepts in digital photography, as well as traditional methods of creating art to design mind altering Montaged artwork. Students will learn techniques in overlaying photography with hand drawn artworks on transflucent materials, as well as making transfers. They will study current artists that work in this medium as a means to inspire and demonstrate the endless possibilities of digital art. Montage Artists will also enjoy an air conditioned classroom and an outdoor field trip opportunity. Bring a cell phone or Ipad for digital photography and a bag lunch.

(PHOTOGRAPHY FIELD TRIP-PARENTS PROVIDE TRANSPORTATION)





2022

SESSION DATES



YOUNG ARTIST

Session 1: JULY 11-15 Session 2: JULY 18-22 Session 3: JULY 25-29 Session 4: Aug 1-5

MATURE & MONTAGE ARTIST

Session 1: July 11-22 Session 2: July 25-Aug 5



REGISTER ONLINE at https://artleagueli.org/art-classes/summer-art-adventure/

TEEN CERAMIC HANDBUILDING FOR AGES 13-17 WITH DOMINIC SPARANO



Tuesdays, 4:00pm - 5:30pm

Session A: June 7 - July 12 | 6 Sessions | \$224 NM/\$204 M

Session B: July 19 - August 23 | 6 Sessions | \$224 NM/\$204 M

This ceramic handbuilding class is open to students ages 13-17 and is intended for all levels of sculptors. This class is perfect for those students interested in working in the third dimension to improve their artistic skills, make both decorative and useful items, or create unique pieces to expand their portfolios. Sculptural and decorative elements will be taught along with the fundamental techniques for anyone to learn pottery. Learn the fundamentals of pottery: pinch potting, coil building and slab construction in this course specialized for artistic teens. Students will bring home completed pieces which have been fired in the kiln and glazed in this course. Clay is included in this all levels course.

SUMMER PRE-COLLEGE PORTFOLIO DEVELOPMENT FOR TEENS AGES 15-19

SUMMER 2022

PRE-COLLEGE PORTFOLIO









An intensive 2-week program for High School students to fully immerse in the creative process and build their portfolios lead by instructor Stephanie Folk

JULY 19 - JULY 29 & AUGUST 2 - AUGUST 12 TUESDAYS - FRIDAYS / 10am-3pm

REGISTRATION NOW OPEN AT ARTLEAGUELI.ORG

SHOWCASE YOUR WORK IN A STUDENT EXHIBITON





artleagueli.org • @artleagueli • 631.462.5400 107 East Deer Park Rd, Dix Hills

Many thanks to our Program Sponsors:

Ace Canvas & Tent Co. | Blick Art Materials | SilvermanAcampora, LLP

BEGINNERS & BEYOND CERAMICS WITH AMY TISCHLER



Tuesdays, 6:00pm - 9:00pm

Session A: June 7 – July 12 | 6 Sessions | \$448 NM/\$408 M Session B: July 19 – August 23 | 6 Sessions | \$448 NM/\$408 M

Thursdays, 6:00pm - 9:00pm

<u>Session A: June 9 – July 14 | 6 Sessions | \$448 NM/\$408 M</u> Session B: July 21 – August 25 | 6 Sessions | \$448 NM/\$408 M

Designed to take a beginner to the next step, work with clay using hand building and wheel throwing techniques. Learn about layering slips with glazes as an exciting way to complete simple forms. Learn how to throw tall cylinders and create volume along with the knowledge to combine hand-built parts to enhance the wheel thrown forms. Enhance forms with surface decoration techniques like slip trailing and sgraffito.

Special Notes


Many Thanks to Ceramic Supply, Inc. - Ceramics Studio Sponsors 2021

Required Supplies

Students must purchase ceramics tool kits in advance.

Students may only work with and fire clay purchased from ALLI. Your teacher will review clay types on the first day of class, and you will be able to purchase at that time. Clay is \$40 per bag.

FINDING YOUR VOICE - CERAMICS WITH JUSTIN MULLADY



Fridays, 9:00am-12:00pm

<u>Session A: June 3 – July 8 | 6 Sessions | \$360 NM/\$340 M</u> <u>Session B: July 15 – Aug 26 | 7 Sessions | \$516 NM/\$476 M</u>

Saturdays, 9:00am-12:00pm

<u>Session A: June 4 – July 9 | 6 | Sessions | \$360 NM/\$340 M</u> <u>Session B: July 16 – Aug 27 | 7 Sessions | \$516 NM/\$476 M</u>

This class encourages finding you own path with guidance. Be it hand building methods or wheel thrown forms, find your favorite technique to create sculpture or functional work with your own unique touch. Guidance and assistance provided to learn the basic rules of ach technique with freedom to explore limitless possibilities of this tactile material. Learn the use of colored slips and combination of glazes to make unique surfaces to complement the form.

Special Notes

No class July 1 - No Class July 2.

Required Supplies

Students must purchase ceramics tool kits in advance.

Students may only work with and fire clay purchased from ALLI. Your teacher will review clay types on the first day of class, and you will be able to purchase at that time. Clay is \$40 per bag.

Many Thanks to Ceramic Supply, Inc. - Ceramics Studio Sponsors 2022

HANDBUILDING WITH KATIE ROCKS



Tuesdays, 10:00am - 1:00pm

<u>Session A: June 7 – July 12 | 6 Sessions | \$448 NM/\$408 M Session B: July 19 – Aug 23 | 6 Sessions | \$448 NM/\$408 M</u>

In this course you will learn skills that provide a great foundation to create functional and sculptural work. Coil and slab construction, press molds, sprig attachments, surface texture, and painting are a few techniques that will be demonstrated throughout the course. Designed to give creative approaches in clay away from the potter's wheel, participants will learn fundamental making and decorating techniques and glazing.

Required Supplies

Students must purchase ceramics tool kits in advance. Students may only work with and fire clay purchased from ALLI. Your teacher will review clay types on the first day of class, and you will be able to purchase at that time. Clay is \$40 per bag.

ALL LEVELS CERAMICS WITH DOMINIC SPARANO



Thursdays, 9:30am - 12:30pm

Session A: June 9 - July 14 | 6 Sessions | \$448 NM/\$408 M

Session B: July 21 - Aug 25 | 6 Sessions | \$448 NM/\$408 M

This class is meant for both the absolute beginner as well as the seasoned veteran of pottery classes. Emphasis is placed on individual expression and exploration. Skills ranging from basic pinch pots and coil vessels to advanced wheel and decoration techniques will be shown. Beginners happily welcomed as well as advanced students looking for guidance and new inspiration. All steps of the ceramics process will be studied in this class, including building your piece, multiple kiln firings, and glazing.

Required Supplies

Students must purchase ceramics tool kits in advance. Students may only work with and fire clay purchased from ALLI. Your teacher will review clay types on the first day of class, and you will be able to purchase at that time. Clay is \$40 per bag.

RAKU WORKSHOP WITH TONI ROSENBAUM



One Day Workshop Wednesday, May 18 8:30am- 5:00pm \$145

The ancient Japanese firing method called Raku combines chemistry, fire, and smoke to produce gorgeous displays of color and lusters. The firing process is the heart and soul of the American Raku technique. The finished pieces are unpredictable. Glazes crackle in fascinating patterns and metallic oxides change colors depending on the amount od oxidation in the post firing reduction chamber.

In this hands-on Raku workshop, participants should bring 6-8 even thickness bisqueware pots. The pots for raku should be no larger than 6-8" wide and no taller than 13". Flat pieces are acceptable. Tall and narrow are best. Use raku clay or stoneware with grog (not sand). It is best to glaze pots 24 hours or more in advance but this can be done on site. Wear cotton clothing, long sleeves, long pants, a hat, and covered shoes (no sandals). As stated above this is a hands-on workshop. Please do not make other plans for early that evening - clean up is part of this workshop. Register early - space limited to 10 participants.

Registration and payment due by April 27th. Full tuition due at registration time — no registration can be held without full payment. No refunds will be issued.

BEGINNER SILVERSMITHING WITH MARLA MENCHER



Tuesdays, 9:30am - 12:30pm

<u>Session A: June 7 – June 21 | 3 Sessions | \$206 NM/\$186 M Session B: July 12– July 26 | 3 Sessions | \$206 NM/\$186 M Session C: Aug 9 – Aug 23 | 3 Sessions | \$206 NM/\$186 M</u>

Saturdays, 9:30am - 1:30pm

<u>Session A: June 11 – June 25 | 3 Sessions | \$267 NM/\$247 M</u> <u>Session B: Aug 13 – Aug 27 | 3 Sessions | \$267 NM/\$247 M</u>

Create beautiful sterling and mixed metal jewelry! Learn how to shape, cut, pierce, solder and finish metals to create simple projects such as hammered silver rings, dangle earrings and tri-colored metal pendants.

Bring small pad, pencil, black marker and small plastic box or container for your projects.

Required Supplies

Thin sharpies, small sketch pad and pencil, pair of old driving gloves, any cabochons or sea glass you have that you'd like to work with.

\$50 materials fee payable to instructor.

INTERMEDIATE SILVERSMITHING WITH MARLA MENCHER



Tuesdays, 1:00pm - 5:00pm

<u>Session A: June 7 – June 21 | 3 Sessions | \$267 NM/\$247 M Session B: July 12 – July 26 | 3 Sessions | \$267 NM/\$247 M Session C: Aug 9 – Aug 23 | 3 Sessions | \$267 NM/\$247 M </u>

Create beautiful sterling and mixed metal jewelry! Learn how to shape, cut, pierce, solder and finish metals to create simple projects such as hammered silver rings, dangle earnings and tri-colored metal pendants.

Bring small pad, pencil, black marker and small plastic box or container for your projects.

**Pre-requisite of 3 beginner jewelry classes required to take intermediate class.

Required Supplies

Thin sharpies, small sketch pad and pencil, pair of old driving gloves, any cabochons or sea glass you have that you'd like to work with.

\$50 materials fee payable to instructor.

METALSMITHING-BEGINNER WITH DANA LAGOS



Thursdays, 1:45 - 4:45pm

Session A: June 2 – June 30 | 5 Sessions | \$360 NM/ \$340 M Session B: July 7 – Aug 11 | 6 Sessions | \$447 NM/ \$407 M

Thursdays, 5:30pm – 8:30pm

<u>Session A: June 2 – June 30 | 5 Sessions | \$360 NM/ \$340 M</u> <u>Session B: July 7 – Aug 11 | 6 Sessions | \$447 NM/ \$407 M</u>

In this class, students will learn the fundamentals of metal smithing, including soldering, hammering, and polishing techniques.

Materials kit available for purchase from instructor - \$20 per kit

METALSMITHING-INTERMEDIATE WITH DANA LAGOS



Thursdays, 9:30am - 1:30pm

Session A: June 2 – June 30 | 5 Sessions | \$493 NM/ \$453 M Session B: July 7 – Aug 11 | 6 Sessions | \$583 NM/ \$543 M

In this class, students will explore advanced techniques in wax carving as well as soldering, forging, and stone setting.

Supply kits available for purchase from instructor - \$20 per kit.

METALSMITHING-ALL LEVELS WITH DANA LAGOS




Fridays, 10:00am - 2:00pm

<u>Session A: June 3 – July I | 5 Sessions | \$493 NM/\$453 M</u> <u>Session B: July 8 – Aug 12 | 6 Sessions | \$593 NM / \$543 M</u>

In this class, beginner students will learn the fundamentals of metal smithing, including soldering, hammering, and polishing techniques. Intermediate and advanced students will explore advanced techniques in wax carving as well as soldering, forging, and stone setting.

Materials kits available for purchase from instructor - \$20 per kit

FUNDAMENTALS OF DRAWING WITH LIZ FUSCO



Tuesdays, 1:30pm - 3:30pm

<u>Spring Session: May 17 – May 31 | 3 Sessions | \$156 NM/\$136 M</u>

Session A: June 7 – June 21 | 3 Sessions | \$156 NM/ \$136 M Session B: July 5 – July 19 | 3 Sessions | \$156 NM/ \$136 M Session C: Aug 2 – Aug 23 | 4 Sessions | \$201 NM/ \$181 M

Drawing is the basis on which all other art is balanced. Drawing skills can be learned by anyone - and if you can draw, you can paint! Learn how to "see" what you're looking at and transfer the subject to paper. In this class, you will also learn to understand integral drawing concepts like perspective, value, and composition.

Required Supplies:

Good drawing paper (recommended bristol paper)
A variety of graphine pencils - HB, 2B, 4B, and 6B
Kneaded eraser
Clear ruler with grid
Sharpener

PASTELS: BEGINNING & BEYOND WITH MARLENE BEZICH



Tuesdays, 2:00pm - 4:00pm

<u>Session A: June 7 – July 12 | 6 Sessions | \$268 NM/\$248 M</u> <u>Session B: July 19 – August 23 | 6 Sessions | \$268 NM/\$248 M</u>

This class is perfect for the beginner as well as the advanced pastel artist. Students will learn what pastel is and is not as a medium, plus the many different papers and techniques to utilize. We will discuss the varieties of pastels and how they work in unison and layering to create glorious color passages. Students are encouraged to explore any given subject - from portraits to landscapes to pets. Students must supply their own reference images. This class will familiarize the student with the application process and the technique of layering colors to obtain that "glow" that makes pastels so exciting.

Come one, come all and enjoy the beauty of pastels in a friendly and educational environment. All are welcomed!

Required Supplies

Paper: Canson MiTientes paper - felt grey, steel grey, or any other neutral color. Students may purchase separate sheets or purchase in pad form (grey toned)

THE PAINTER'S PATH WITH DAVID PEIKON



Thursdays, 10:00am - 1:00pm

<u>Spring Session: May 5 – June 9 | 6 Sessions | \$391 NM/\$371 M Session A: July 7 – July 28 | 4 Sessions | \$267 NM/\$247 M Session B: Aug 4 – Aug 25 | 4 Sessions | \$267 NM/\$247 M </u>

Thursdays, I:30pm - 4:30pm

<u>Spring Session: May 5 – June 9 | 6 Sessions | \$391 NM/\$371 M Session A: July 7 – July 28 | 4 Sessions | \$267 NM/\$247 M Session B: Aug 4 – Aug 25 | 4 Sessions | \$267 NM/\$247 M </u>

Take your passion for painting to the next level! This course, taught by accomplished landscape and portrait painter David Peikon, will help students set and achieve persona goals. Through active studio work, class critiques, and one-on-one guidance, each student will learn to paint intuitively, finding his or her own "voice" as a visual artist. Students w on their own content. Regardless of the subject matter, Dave's hands-on approach will help you strengthen your portfolio. Intermediate to advanced students will benefit fr his comprehensive teaching methods and personal experience creating a "business plan" as an artist. Prepare for individual growth, begin your path as a professional artist, or just focus on becoming a better painter.

Level: Intermediate, Advanced

Supplies: Speak with Instructor on what to bring

OIL PAINTING FOR BEGINNERS WITH LIZ FUSCO



Fridays, 10:00am - 1:00pm

Spring Session:

May 13 - May 27 | 3 Sessions | \$205.50 NM/ \$185.50 M

Session A:

June 3 – June 17 | 3 Sessions | \$205.50 NM/ \$185.50 M

Session B:

July 8 - July 29 | 4 Sessions | \$268 NM/ \$248 M

Session C:

Aug 5 - Aug 26 | 4 Sessions | \$268 NM/ \$248 M

Students will learn the very basics of oil painting and composition. We will paint still life subjects (preferably from life). Students will learn the fundamentals of toning the canvas mixing colors, creating value studies and underpainting. We will start off with painting a simple subject using a value study, then progress to a full painting.

Required Supplies

- Canvas or panels- primed. Not bigger than 11 x 14
- Brushes- for oil paints- a few sizes, brights and filberts (large, medium and smaller)
- Palette- wooden or plastic
- Palette knife
- Painting medium (like Liquin)

Paints: good oil paint (Winsor & Newton, Grumbacher, Gamblin) in the following colors: ***Cadmium yellow, Lemon Yellow, Ultramarine Blue, Burnt umber, Burnt Sienna, Cadmium Red, Alizarin Crimson, Sap Green ***

- Odorless mineral spirits or Turpenoid- (I use Gamsol)
- Rags, paper towels

All materials can be purchased online at www.blickart.com or www.jerrysartarama.com Wear clothes that can get messy or an apron. Some folks like to wear latex or vinyl gloves.

ABSTRACT PAINTING: ACRYLICS WITH KEVIN LARKIN



Thursdays, 2:00pm - 5:00pm

<u>Session A: June 2 – July 7 | 6 Sessions | \$390 NM/\$370 M</u> <u>Session B: July 14 – Aug 25 | 7 Sessions | \$472 NM/ \$432 M</u>

Explore abstract painting through an understanding of space, color, energy, tension, and form. Emphasis is placed on self-expression and developing a wholly-personal style with individual instruction and critiques. All levels.

"I have no fears about making changes, destroying the image, etc., because the painting has a life of its own."

- Jackson Pollock

Required Supplies

- •ACRYLIC PAINT- 4 oz tubes or larger. 8 or more colors plus black & white
- •CANVASES- 2 -18'X24' or larger stretched canvases
- •CUPS- I dozen large (solo type) drinking cups(to mix paint)
- •PAINT BRUSHES- 3-4 flat acrylic paint brushes various sizes
- •MASKING TAPE- I roll
- •PAPER TOWELS- I roll

MIXED MEDIA & INDEPENDENT STUDY WITH CAROLE JAY



Fridays, 1:00pm - 4:00pm

Spring Session: May 13 - May 27 | 4 Sessions \$216 NM/\$196 M

Session A: June 3 – June 24 | 4 Sessions | \$277.50 NM/\$257.50 M Session B: July 8 - July 29 | 4 Sessions | \$277.50 NM/\$257.50 M Session C: Aug 5 – Aug 26 | 4 Sessions | \$277.50 NM/\$257.50 M

lumpstart your artistic practice by adding techniques to your creative toolbelt! Experiment with collage, paint, and transfer techniques to further expand your visual vocabulary. Achieve new insights into creating compositions and developing your unique artistic statement. Learn how to use collage-appropriate imagery, gel mediums, glues, as well as how to incorporate painting, drawing, image transfers, and mixed media

Build upon your work and your process in the context of both Contemporary Art and Art History, through discussion of artists and art books with instructor and classmates.

Please contact the instructor to discuss which materials would be most appropriate for your practice.

Required Supplies

Contact Instructor- Info in Confirmation Letter upon registration.

EAST ASIAN BRUSH PAINTING WITH SUNG SOOK SETTON

VIRTUAL CLASS



VIRTUAL CLASS hosted on ZOOM

Thursdays, I:00pm-3:00pm

Spring Session: May 12 – June 9 | 5 Sessions |\$205.50 NM/\$185.50 M

Summer Session A: July 14 - Aug 11 | 5 Sessions | \$205.50 NM/\$185.50 M

Participants will explore East Asian conceptions of line, brush stroke, and composition with a focus on the traditional subjects of the Four Gracious Plants (plum, orchid, chrysanthemum, and bamboo) and landscapes. East Asian water-ink painting is not merely a visual art; it is also a literary and philosophical one. The regular practice of water-ink painting promotes a better understanding of the beauty within nature and the cultivation of an inner sense of harmony.

Instructor Sungsook Setton employs a flexible and creative approach to her virtual Brush Painting class, integrating group instruction and individual tutoring:

- Instruction and discussion.
- Communication with instructor for commentary on individual practice.
- The class will use a combination of communication tools for individual guidance

Required Supplies

Purchase material kits in advance of your first class: https://orientalartsupply.com/collections/sung-sook-setton/products/sung-sook-setton-basic-set

FINDING FLOWERS IN WATERCOLOR WASHES WORKSHOP WITH LORRAINE RIMMELIN



One-Day Workshop

<u>Saturday, August 27</u> <u>10:00am – 2:00pm</u> \$140 NM/ \$120 M

In this workshop you will explore clever ways to open your creative mind and learn how to see flowers blooming within your artwork. We'll use innovative exercises which will stimulate your imagination and train your eye. Painting colorful textured washes will inspire you to see hidden floral shapes within the abstract background of your pieces. Using negative painting techniques we will paint flowers that are vivid and imaginative.

There are many ways to paint flowers. This workshop will help you as an artist become aware of the many possibilities you have to make your flowers stand out from the ordinary.

This class is packed with demos, guided practices, and individual help. All skill levels welcome. No drawing skills required.

Required Supplies

Brushes:
#8 & #10 round
I" or 2" flat
#6 rigger
any other brushes you like to paint with

Paint

You may use any colors you like, but we recommend a few different reds, yellows, and blues (in tubes). All other colors can be mixed from these.

Paper:

2-3 pieces of II" x I5" I40lb watercolor paper (we recommend Arches I40lb or Fabriano Artistico I40lb)
Additional Supplies:pencil & eraser
masking tape or clips and a large board to hold paper
spray bottle of water
2 water containers
paper towels
a palette with a large mixing area
blow dryer
tracing paper

WATERCOLOR FOR BEGINNERS WITH LIZ FUSCO



Tuesdays, 10:00am - 12:00pm

Spring Session: May 17 - May 31| 3 Sessions | \$156 NM/\$136 M

Session A: June 7 – June 21 | 3 Sessions | \$156 NM/\$136 M Session B: July 5 – July 19 | 3 Sessions | \$156 NM/\$136 M Session C: Aug 2 – Aug 23 | 4 Sessions | \$201 NM/\$181 M

Watercolor can be a bit fussy and "unforgiving" at times, but with a little patience and practice, it can become a favorite medium because of its many advantages. Students will learn the basic foundation skills for watercolor. Students will learn how to use correct materials. They will learn how to transfer a drawing onto watercolor paper. Students will learn color mixing and basic color theory. They will learn how to create washes, wet into wet techinques and dry brush. Experiment with some textures using masking fluid and other tricks of the trade. Working from photos, we will start slow and end up with a finished masterpiece!

Special Notes

Required Supplies

- Paints: Winsor & Newton, or Daniel Smith (not Cotman): Cadmium Yellow, Lemon Yellow, French Ultramarine, Cobalt Blue, Scarlet Lake, Permanent Rose, Sap Green, Payne's Grey or Neutral Tint Burnt Sienna
- Paper: Arches 140 lb cotton watercolor paper, either hot press or cold press (I prefer hot press)
 You can purchase a block or single large sheets
 Support for your sheets of paper- either a wooden board (I use foam core from the Dollar Tree)
 Artist's tape
- Tracing paper
- Pencils: H, 2B, 4B, 6B and kneaded eraser and a good pencil sharpener
- Brushes: I use a variety of brushes. Some synthetic and some Kolinsky sable from Winsor & Newton I recommend either: round #4, #8 and maybe one flat wash brush
- Palette: Any kind to hold your paint. I use Mijello and some ceramic palettes as well
- Paper towels.
- 2 plastic water containers

INTRODUCTION TO WATERSCAPE AND WILDLIFE PHOTOGRAPHY WITH JOHN P. CARDONE



Tuesdays, 7:00pm - 9:00pm

June 21 - July 19 | 5 Sessions | \$220 NM/\$200 M

Local author and photographer John P. Cardone conducts this 10-hour class based on his book *Waterviews: A Collection of Photographs, Thoughts, and Experiences.* This class, designed for the beginner to intermediate photographer, is interactive as John brings up topics and hands out weekly photo-shoot assignments to get you involved. So, take lots of outdoor pictures and come prepared to discuss your photo work while learning with others.

Topics covered include: camera features, the technical side, waterscape photo composition and techniques, natural lighting, panorama photography, wildlife photography - including the challenge of birds-in-flight - understanding sequential photography and settings, and a look at macro photography. Plus, extras such as adding watermarks, copyright info, choosing print sizes, and how to mat a photo. Students will mat one of their own photos and create a class photo calendar from the best outdoor photographs.

A \$20 materials fee is paid to the instructor.

This class is geared towards 35 mm digital cameras, but students can also participate with a cell phone camera!

PRINTMAKING SAMPLER WITH STEPHANIE NAVON JACOBSON



Tuesdays, 9:30am - 1:30pm

<u>August 9 – August 23 | 3 Sessions | \$267 NM/\$247 M</u>

For both novices and experienced artists, printmaking can broaden your skills and get new creative juices flowing. Try several types of printmaking such as monotype/monoprint, drypoint, collagraph, carborundum, and solarplate etching. Through demonstrations, explore different w of working within each technique using both oil- and water-based mediums. No experience necessary. Learn, experiment, and make wonderful prints! Materials fee of \$20 payable to the instructor.

Required SuppliesBring:

• 1/16" or 3/32" thick plexiglass (11"x14" or larger)

If you own any of the following please bring:

- Watercolors
- Water-soluble crayons
- Watercolor brushes
- · Oil paints.
- · Oil base etching/relief inks
- Oil brushes
- Palette or palette pad
- Wax paper
- Paper towels. Rags or white towels that have been washed
- 18"x24" newsprint pad
- Brayer
- Printmaking Paper: Rives, BFK, Stonehenge, Folio, etc. (Paper can also be purchased in class)

OPEN STUDIO WITH MODEL SHORT POSES WITH JOYCE KUBAT



Thursdays, 10:30am - 1:30pm

Session A: June 2 – July 7 | 6 Sessions | \$205 NM/\$185 M Session B: July 14 – Aug 25 | 7 Sessions |\$237 NM/\$217 M To register, call the registration desk at 631-462-5400 x222

Open life drawing sessions. No instruction. 3-Hour Open Studio Workshop- Long and Short Poses ranging from gestures to 20 minute poses.

Special Notes
Pre-Registration REQUIRED.

Required Supplies
All media welcome- bring all materials needed.

OPEN STUDIO WITH MODEL SHORT POSES

SATURDAYS



Saturdays, 10:00am - 1:00pm

<u>Session A: July 9 – July 30 | 4 Sessions | \$144 NM/\$124 M</u> <u>Session B: July 14 – Aug 25 | 7 Sessions | \$144 NM/\$124 M</u>

Open life drawing sessions. No instruction. 3-Hour Open Studio Workshop- Long and Short Poses ranging from gestures to 20 minute poses.

Special Notes
Pre-Registration REQUIRED.

Required Supplies
All media welcome- bring all materials needed.

OPEN STUDIO DRAWING AND PAINTING WITH FRAN O'CONNOR



Fridays, 1:00pm - 4:00pm

<u>June 3 – June 24 | 4 Sessions | \$144 NM/\$124 M</u>

No instruction. Pre-Registration is required.

Open Studios is open only to students who are currently enrolled in another course at ALLI. Students must have enough experience to work independently.

Join a community of other artists looking to spend extra time on class projects or their own projects in the Art League studio.

OPEN STUDIO LONG POSES WITH DONNA HARLOW MORAFF



Tuesdays, I:00pm - 4:00pm

Session A: June 7 – July 12 | 6 Sessions | \$205.50 NM/\$185.50 M Session B: July 19 – Aug 23 | 6 Sessions | \$205.50 NM/\$185.50 M

Open life drawing sessions. No instruction. 3-Hour Open Studio Workshop- Long Poses ranging across multiple weeks.

Required Supplies
All mediums welcome - bring your own supplies.

PRINTMAKING OPEN STUDIO WITH MICHAEL KRASOWITZ



Thursdays, 6:00pm - 9:00pm

<u>Session A: June 2 – June 30 | 5 Sessions | \$144. NM/\$124 M</u> <u>Session B: July 7 – July 28 | 5 Sessions | \$144 NM/\$124 M</u> <u>Session C: August 4 – August 25 | 5 Sessions | \$144 NM/\$124 M</u>

No instruction. Masks are required at all times. 3-Hour Open Studio Workshop- Long Poses ranging across multiple weeks. Students must have enough experience to work independently.

Required Supplies

All mediums welcome - bring your own supplies.

CERAMICS OPEN STUDIO



Saturdays, 12:30pm – 3:30pm \$35 for each session No walk-ins, Pre-registration required.

June 4	June 11	<u>June 18</u>	<u>June 25</u>
<u>July 9</u>	July 16	<u>July 23</u>	<u>July 30</u>
Aug 6	Aug 13	Aug 20	<u>Aug 27</u>

No instruction. Masks are required at all times, Pre-Registration is required. Open Studios is open only to students who are currently enrolled in another ceramics course at ALLI. Students must have enough experience to work independently.

Open to both wheel throwing and hand building.

Required Supplies Students must purchase ceramics tool kits in advance. Students may only work with and fire clay purchased from ALLI. Clay is \$40 per bag.

Special Note:

All clay used in Art League ceramics classes must be purchased at the Art League. Clay purchased at the Art League cannot be brought outside of the studio. If additional time is needed to complete projects, students in a ceramics class may enroll in open studio time. Work produced in Art League classes must be constructed at a reasonable size so as to not overload the kilns. The Art League thanks its students for following guidelines to keep the kiln schedule under control so that all students receive their work back in a timely fashion.

MANY THANKS TO OUR GENEROUS SUPPORTERS WHO HELP FUND THE ART LEAGUE'S EXHIBITS & SPECIAL PROGRAMS...

Donations Can Be Made Online at WWW.ARTLEAGUELI.ORG/DONATE

Or By Check Mailed to

107 East Deer Park Road, Dix Hills, NY 11746.

Or In-Person at the Office Window



Art League of Long Island

Honoring the generous support of our donors in the year 2021-2022

Diamond \$35,000+

Hayes Foundation

Sapphire \$25,000-\$34,999

Olivia and Harlan Fischer Anonymous Foundation

> Platinum \$10,000-\$24,999

Terry and Dave Peikon

Silver \$2,500-\$7,499

Ace Canvas & Tent Corp
John C. Armentano
Blick Art Materials
Kazickas Family Foundation
Mahoney Family Foundation
New York Life Long Island
Pioneer Asphalt Paving
Robley Tauck Leth Charitable Fund
Mr. & Mrs. Adam Simms
Harry and Frances Whittelsey

Patron \$1,000-\$2,499

Ivy Bell-Bazer Scholarship Fund
Terry Buoninfante
Robert Carter
Ceramic Supply, Inc.
Melva & John Duane
Alfred Farina
Rosemary Furia
Jim Graf
Danny Haffel
The Hanson Family
Ron Janssen
Donna & Paul Moraff
National Fire & Safety Solutions, Inc.
PKF O'Connor Davies LLP
Richard & Sondra Strauss Family

Foundation

Patron \$1,000-\$2,499

Margaret Sammis Betty & David Schram SilvermanAcampora, LLP James Slezak Robert Taylor Town of Huntington

We would love to add your name to this list. Feel free to contact us at (631) 462-5400 x227.